SIEMENS

Data sheet

3RT1926-2GC51



Solid-state time-delayed auxiliary switch, can be snapped on at the front, time range 1.5...30s, 100 ... 127 V AC, 2 NO, star-delta (wye-delta) function, sizes S6...S12

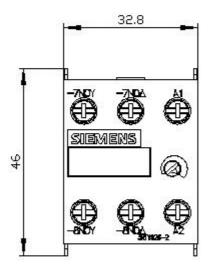
product brand name	SIRIUS
product designation	auxiliary switch
design of the product	Star-delta (wye-delta) function
product type designation	3RT19
General technical data	
size of contactor can be combined company-specific	S0 S12
product component semi-conductor output	No
product extension required remote control	No
product extension optional remote control	No
insulation voltage for overvoltage category III according to IEC 60664 with degree of pollution 3 rated value	300 V
degree of pollution	3
surge voltage resistance rated value	4 000 V
shock resistance acc. to IEC 60068-2-27	11g / 15 ms
vibration resistance acc. to IEC 60068-2-6	10 55 Hz: 0.35 mm
mechanical service life (switching cycles) typical	10 000 000
electrical endurance (switching cycles) at AC-15 at 230 V typical	100 000
adjustable time	1.5 30 s
relative setting accuracy relating to full-scale value	15 %
recovery time	150 ms
reference code acc. to IEC 81346-2	К
relative repeat accuracy	1 %
Product Function	
product function star-delta circuit	Yes
Control circuit/ Control	
type of voltage of the control supply voltage	AC
control supply voltage 1 at AC	
• at 50 Hz	100 127 V
• at 60 Hz	100 127 V
control supply voltage frequency 1	50 60 Hz
operating range factor control supply voltage rated value at AC at 50 Hz	
initial value	0.85
full-scale value	1.1
operating range factor control supply voltage rated value at AC at 60 Hz	
initial value	0.85

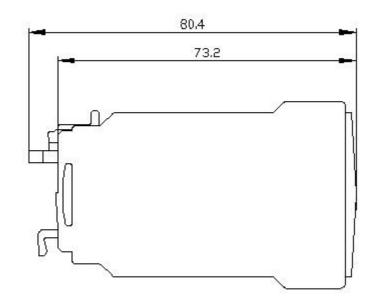
full-scale value	1.1
Switching Function	
switching function	
• ON-delay	No
ON-delay/instantaneous contact	No
passing make contact	No
 passing make contact/instantaneous contact 	No
• OFF delay	No
switching function	
 flashing symmetrically with interval start/instantaneous 	No
 flashing symmetrically with interval start 	No
 flashing symmetrically with pulse start/instantaneous 	No
 flashing symmetrically with pulse start 	No
 flashing asymmetrically with interval start 	No
 flashing asymmetrically with pulse start 	No
switching function	
 constant clock cycle with pulse start 	No
 constant clock cycle with interval start 	No
switching function	
 variably clocked with pulse start 	No
 variably clocked with interval start 	No
switching function	
 star-delta circuit with delay time 	No
star-delta circuit	Yes
switching function with control signal	
 additive ON-delay 	No
 passing break contact 	No
 passing break contact/instantaneous 	No
OFF delay	No
OFF delay/instantaneous	No
 pulse delayed 	No
 pulse delayed/instantaneous 	No
• pulse-shaping	No
pulse-shaping/instantaneous	No
 additive ON-delay/instantaneous 	No
ON-delay/OFF-delay	No
ON-delay/OFF-delay/instantaneous	No
passing make contact	No
passing make contact/instantaneous contact	No
switching function of interval relay with control signal	No
retrotriggerable with deactivated control signal/instantaneous contact	No
 retrotriggerable with switched on control signal 	No
 retrotriggerable with switched-on control signal/instantaneous contact retriggerable with deactivated control signal 	No
design of the control terminal non-floating	No
Short-circuit protection	
design of the fuse link for short-circuit protection of the	fuse gL/gG: 4 A
auxiliary switch required	luse gilligo. 4 A
Auxiliary circuit	
number of NC contacts	0
delayed switching	0
instantaneous contact	0
number of NO contacts	
 delayed switching 	1
 delayed switching instantaneous contact 	1

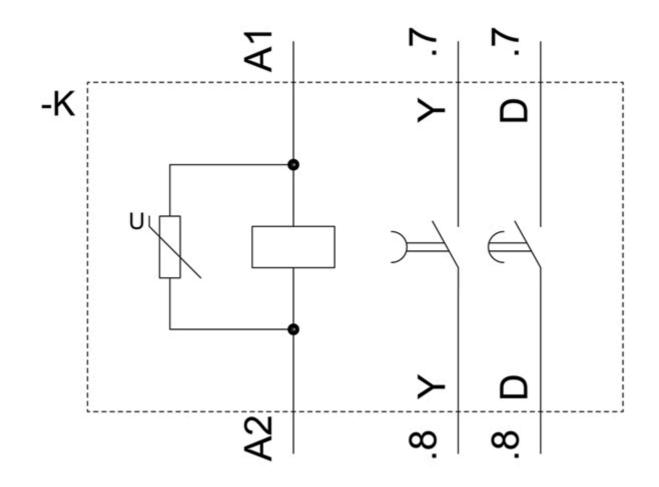
number of CO contacts	
 delayed switching 	0
 instantaneous contact 	0
operational current of auxiliary contacts at AC-15	
• maximum	3 A
operational current of auxiliary contacts as NC contact at AC-15	
• at 24 V	3 A
• at 250 V	3 A
operational current of auxiliary contacts as NO contact at AC-15	
• at 24 V	3 A
• at 250 V	3 A
operational current of auxiliary contacts at DC-13	
• at 24 V	1 A
• at 125 V	0.2 A
• at 250 V	0.1 A
Inputs/ Outputs	
product function	
 at the relay outputs switchover delayed/without delay 	No
non-volatile	No
Electromagnetic compatibility	
EMC immunity acc. to IEC 61812-1	EN 61000-6-2
conducted interference	
 due to burst acc. to IEC 61000-4-4 	2 kV network connection / 1 kV control connection
 due to conductor-earth surge acc. to IEC 61000-4-5 	2 kV
 due to conductor-conductor surge acc. to IEC 61000-4-5 	1 kV
field-based interference acc. to IEC 61000-4-3	10 V/m
neiu-baseu interference acc. to iEC 61000-4-5	10 1/11
electrostatic discharge acc. to IEC 61000-4-2	4 kV contact discharge / 8 kV air discharge
electrostatic discharge acc. to IEC 61000-4-2	
electrostatic discharge acc. to IEC 61000-4-2 Safety related data	4 kV contact discharge / 8 kV air discharge
electrostatic discharge acc. to IEC 61000-4-2 Safety related data touch protection against electrical shock	4 kV contact discharge / 8 kV air discharge finger-safe
electrostatic discharge acc. to IEC 61000-4-2 Safety related data touch protection against electrical shock protection class IP on the front acc. to IEC 60529	4 kV contact discharge / 8 kV air discharge finger-safe IP20
electrostatic discharge acc. to IEC 61000-4-2 Safety related data touch protection against electrical shock protection class IP on the front acc. to IEC 60529 type of insulation	4 kV contact discharge / 8 kV air discharge finger-safe IP20 Basic insulation
electrostatic discharge acc. to IEC 61000-4-2 Safety related data touch protection against electrical shock protection class IP on the front acc. to IEC 60529 type of insulation category acc. to EN 954-1	4 kV contact discharge / 8 kV air discharge finger-safe IP20 Basic insulation
electrostatic discharge acc. to IEC 61000-4-2 Safety related data touch protection against electrical shock protection class IP on the front acc. to IEC 60529 type of insulation category acc. to EN 954-1 Connections/ Terminals product function removable terminal for auxiliary and control circuit type of electrical connection for auxiliary and control circuit	4 kV contact discharge / 8 kV air discharge finger-safe IP20 Basic insulation none
electrostatic discharge acc. to IEC 61000-4-2 Safety related data touch protection against electrical shock protection class IP on the front acc. to IEC 60529 type of insulation category acc. to EN 954-1 Connections/ Terminals product function removable terminal for auxiliary and control circuit	4 kV contact discharge / 8 kV air discharge finger-safe IP20 Basic insulation none No
electrostatic discharge acc. to IEC 61000-4-2 Safety related data touch protection against electrical shock protection class IP on the front acc. to IEC 60529 type of insulation category acc. to EN 954-1 Connections/ Terminals product function removable terminal for auxiliary and control circuit type of electrical connection for auxiliary and control circuit	4 kV contact discharge / 8 kV air discharge finger-safe IP20 Basic insulation none No screw-type terminals 1x (0.5 4.0 mm ²), 2x (0.5 2.5 mm ²)
electrostatic discharge acc. to IEC 61000-4-2 Safety related data touch protection against electrical shock protection class IP on the front acc. to IEC 60529 type of insulation category acc. to EN 954-1 Connections/ Terminals product function removable terminal for auxiliary and control circuit type of electrical connection for auxiliary and control circuit type of connectable conductor cross-sections	4 kV contact discharge / 8 kV air discharge finger-safe IP20 Basic insulation none No screw-type terminals
electrostatic discharge acc. to IEC 61000-4-2 Safety related data touch protection against electrical shock protection class IP on the front acc. to IEC 60529 type of insulation category acc. to EN 954-1 Connections/ Terminals product function removable terminal for auxiliary and control circuit type of electrical connection for auxiliary and control circuit type of connectable conductor cross-sections • solid • finely stranded with core end processing • at AWG cables solid	4 kV contact discharge / 8 kV air discharge finger-safe IP20 Basic insulation none No screw-type terminals 1x (0.5 4.0 mm ²), 2x (0.5 2.5 mm ²) 1x (0.5 2.5 mm ²), 2x (0.5 1.5 mm ²) 2x (20 14)
electrostatic discharge acc. to IEC 61000-4-2 Safety related data touch protection against electrical shock protection class IP on the front acc. to IEC 60529 type of insulation category acc. to EN 954-1 Connections/ Terminals product function removable terminal for auxiliary and control circuit type of electrical connection for auxiliary and control circuit type of connectable conductor cross-sections • solid • finely stranded with core end processing	4 kV contact discharge / 8 kV air discharge finger-safe IP20 Basic insulation none No screw-type terminals 1x (0.5 4.0 mm ²), 2x (0.5 2.5 mm ²) 1x (0.5 2.5 mm ²), 2x (0.5 1.5 mm ²)
electrostatic discharge acc. to IEC 61000-4-2 Safety related data touch protection against electrical shock protection class IP on the front acc. to IEC 60529 type of insulation category acc. to EN 954-1 Connections/ Terminals product function removable terminal for auxiliary and control circuit type of electrical connection for auxiliary and control circuit type of connectable conductor cross-sections • solid • finely stranded with core end processing • at AWG cables solid	4 kV contact discharge / 8 kV air discharge finger-safe IP20 Basic insulation none No screw-type terminals 1x (0.5 4.0 mm²), 2x (0.5 2.5 mm²) 1x (0.5 2.5 mm²), 2x (0.5 1.5 mm²) 2x (20 14)
electrostatic discharge acc. to IEC 61000-4-2 Safety related data touch protection against electrical shock protection class IP on the front acc. to IEC 60529 type of insulation category acc. to EN 954-1 Connections/ Terminals product function removable terminal for auxiliary and control circuit type of electrical connection for auxiliary and control circuit type of connectable conductor cross-sections • solid • finely stranded with core end processing • at AWG cables solid • at AWG cables stranded	4 kV contact discharge / 8 kV air discharge finger-safe IP20 Basic insulation none No Screw-type terminals 1x (0.5 4.0 mm ²), 2x (0.5 2.5 mm ²) 1x (0.5 2.5 mm ²), 2x (0.5 1.5 mm ²) 2x (20 14) 2x (20 14)
electrostatic discharge acc. to IEC 61000-4-2 Safety related data touch protection against electrical shock protection class IP on the front acc. to IEC 60529 type of insulation category acc. to EN 954-1 Connections/ Terminals product function removable terminal for auxiliary and control circuit type of electrical connection for auxiliary and control circuit type of connectable conductor cross-sections • solid • finely stranded with core end processing • at AWG cables solid • connectable conductor cross-section solid • connectable conductor cross-section solid	4 kV contact discharge / 8 kV air discharge finger-safe IP20 Basic insulation none No Screw-type terminals 1x (0.5 4.0 mm ²), 2x (0.5 2.5 mm ²) 1x (0.5 2.5 mm ²), 2x (0.5 1.5 mm ²) 2x (20 14) 2x (20 14) 0.5 4 m ²
electrostatic discharge acc. to IEC 61000-4-2 Safety related data touch protection against electrical shock protection class IP on the front acc. to IEC 60529 type of insulation category acc. to EN 954-1 Connections/ Terminals product function removable terminal for auxiliary and control circuit type of electrical connection for auxiliary and control circuit type of connectable conductor cross-sections • solid • finely stranded with core end processing • at AWG cables solid • connectable conductor cross-section finely stranded with core end processing • AWG number as coded connectable conductor	4 kV contact discharge / 8 kV air discharge finger-safe IP20 Basic insulation none No Screw-type terminals 1x (0.5 4.0 mm ²), 2x (0.5 2.5 mm ²) 1x (0.5 2.5 mm ²), 2x (0.5 1.5 mm ²) 2x (20 14) 2x (20 14) 0.5 4 m ² 0.5 2.5 m ²
electrostatic discharge acc. to IEC 61000-4-2 Safety related data touch protection against electrical shock protection class IP on the front acc. to IEC 60529 type of insulation category acc. to EN 954-1 Connections/ Terminals product function removable terminal for auxiliary and control circuit type of electrical connection for auxiliary and control circuit type of connectable conductor cross-sections • solid • finely stranded with core end processing • at AWG cables solid • at AWG cables stranded • connectable conductor cross-section solid • AWG number as coded connectable conductor cross section solid • AWG number as coded connectable conductor cross section solid • AWG number as coded connectable conductor	4 kV contact discharge / 8 kV air discharge finger-safe IP20 Basic insulation none No Screw-type terminals 1x (0.5 4.0 mm ²), 2x (0.5 2.5 mm ²) 1x (0.5 2.5 mm ²), 2x (0.5 1.5 mm ²) 2x (20 14) 2x (20 14) 0.5 4 m ² 0.5 2.5 m ² 18 14
electrostatic discharge acc. to IEC 61000-4-2 Safety related data touch protection against electrical shock protection class IP on the front acc. to IEC 60529 type of insulation category acc. to EN 954-1 Connections/ Terminals product function removable terminal for auxiliary and control circuit type of electrical connection for auxiliary and control circuit type of connectable conductor cross-sections • solid • finely stranded with core end processing • at AWG cables solid • connectable conductor cross-section solid • AWG number as coded connectable conductor cross section solid • AWG number as coded connectable conductor cross section solid • AWG number as coded connectable conduc	4 kV contact discharge / 8 kV air discharge finger-safe IP20 Basic insulation none No Screw-type terminals 1x (0.5 4.0 mm ²), 2x (0.5 2.5 mm ²) 1x (0.5 2.5 mm ²), 2x (0.5 1.5 mm ²) 2x (20 14) 2x (20 14) 0.5 4 m ² 0.5 2.5 m ² 18 14
electrostatic discharge acc. to IEC 61000-4-2 Safety related data touch protection against electrical shock protection class IP on the front acc. to IEC 60529 type of insulation category acc. to EN 954-1 Connections/ Terminals product function removable terminal for auxiliary and control circuit type of electrical connection for auxiliary and control circuit type of connectable conductor cross-sections • solid • finely stranded with core end processing • at AWG cables solid • at AWG cables stranded • connectable conductor cross-section solid • connectable conductor cross-section finely stranded with core end processing • AWG number as coded connectable conductor cross section solid • AWG number as coded connectable conductor cross section solid • AWG number as coded connectable conductor cross section solid • AWG number as coded connectable conductor cross section stranded Installation/ mounting/ dimensions <td>4 kV contact discharge / 8 kV air discharge finger-safe IP20 Basic insulation none No Screw-type terminals 1x (0.5 4.0 mm²), 2x (0.5 2.5 mm²) 1x (0.5 2.5 mm²), 2x (0.5 1.5 mm²) 2x (20 14) 2x (20 14) 0.5 2.5 m² 18 14 18 14</td>	4 kV contact discharge / 8 kV air discharge finger-safe IP20 Basic insulation none No Screw-type terminals 1x (0.5 4.0 mm ²), 2x (0.5 2.5 mm ²) 1x (0.5 2.5 mm ²), 2x (0.5 1.5 mm ²) 2x (20 14) 2x (20 14) 0.5 2.5 m ² 18 14 18 14
electrostatic discharge acc. to IEC 61000-4-2 Safety related data touch protection against electrical shock protection class IP on the front acc. to IEC 60529 type of insulation category acc. to EN 954-1 Connections/ Terminals product function removable terminal for auxiliary and control circuit type of electrical connection for auxiliary and control circuit type of connectable conductor cross-sections • solid • finely stranded with core end processing • at AWG cables solid • at AWG cables stranded • connectable conductor cross-section solid • connectable conductor cross-section solid • connectable conductor cross-section solid • at AWG cables stranded • connectable conductor cross-section solid • connectable conductor cross-section solid • connectable conductor cross-section finely stranded with core end processing • AWG number as coded connectable conductor cross section solid • AWG number as coded connectable conductor cross section solid • AWG number as coded connectable conductor cross section solid • AWG number as coded connectable conductor cross section solid • AWG number as coded connectable conductor cross section stranded	4 kV contact discharge / 8 kV air discharge finger-safe IP20 Basic insulation none No Screw-type terminals 1x (0.5 4.0 mm ²), 2x (0.5 2.5 mm ²) 1x (0.5 2.5 mm ²), 2x (0.5 1.5 mm ²) 2x (20 14) 2x (20 14) 0.5 4 m ² 0.5 2.5 m ² 18 14 18 14 any
electrostatic discharge acc. to IEC 61000-4-2 Safety related data touch protection against electrical shock protection class IP on the front acc. to IEC 60529 type of insulation category acc. to EN 954-1 Connections/ Terminals product function removable terminal for auxiliary and control circuit type of electrical connection for auxiliary and control circuit type of connectable conductor cross-sections • solid • finely stranded with core end processing • at AWG cables solid • at AWG cables stranded • connectable conductor cross-section solid • connectable conductor cross-section finely stranded with core end processing • AWG number as coded connectable conductor cross section solid • AWG number as coded connectable conductor cross section stranded Installation/ mounting/ dimensions mounting position fastening method	4 kV contact discharge / 8 kV air discharge finger-safe IP20 Basic insulation none No screw-type terminals 1x (0.5 4.0 mm²), 2x (0.5 2.5 mm²) 1x (0.5 2.5 mm²), 2x (0.5 1.5 mm²) 2x (20 14) 2x (20 14) 0.5 4 m² 0.5 2.5 m² 18 14 18 14 any clip-on
electrostatic discharge acc. to IEC 61000-4-2 Safety related data touch protection against electrical shock protection class IP on the front acc. to IEC 60529 type of insulation category acc. to EN 954-1 Connections/ Terminals product function removable terminal for auxiliary and control circuit type of electrical connection for auxiliary and control circuit type of connectable conductor cross-sections • solid • finely stranded with core end processing • at AWG cables solid • at AWG cables stranded • connectable conductor cross-section solid • connectable conductor cross-section finely stranded with core end processing • AWG number as coded connectable conductor cross section solid • AWG number as coded connectable conductor cross section solid • AWG number as coded connectable conductor cross section solid • AWG number as coded connectable conductor cross section stranded Installation/ mounting/ dimensions	4 kV contact discharge / 8 kV air discharge finger-safe IP20 Basic insulation none No screw-type terminals 1x (0.5 4.0 mm²), 2x (0.5 2.5 mm²) 1x (0.5 4.0 mm²), 2x (0.5 1.5 mm²) 2x (20 14) 2x (20 14) 0.5 4 m² 0.5 4 m² 18 14 18 14 18 14 any clip-on 46 mm

 with side-by-side 	mounting					
— forwards	incanting		0 m			
— backwards			0 m			
— upwards			0 m			
— downwards			0 m			
— at the side			0 m			
 for grounded par 	ts		•			
— forwards			0 m			
— backwards			0 m			
— upwards			0 m			
— at the side			0 m			
— downwards			0 m			
 for live parts 			0 III			
- forwards			0 m			
— backwards			0 m			
— upwards			0 m			
— downwards			0 m			
— at the side			0 m			
Ambient conditions			UIII			
installation altitude at h	eight above sea level	maximum	2 000) m		
		maximum				
	ature during operation			+60 °C		
	ature during storage			+85 °C		
	ature during transport			+85 °C		
relative humidity during	g operation		15	. 95 %		
Certificates/ approvals						
					EMC	Declaration of Conformity
Certificates/ approvals				rnr	ЕМС	
Certificates/ approvals		ዚ		FAL	ЕМС	
Certificates/ approvals		(U) UL		EAC	EMC EMC	
Certificates/ approvals		(June)		EAC	Ô	Conformity
Certificates/ approvals		(June) UL		EAC	Ô	Conformity
Certificates/ approvals General Product App				EAC	Ô	Conformity
Certificates/ approvals		UL UL		EAL Marine / Shipping	Ô	Conformity
Certificates/ approvals General Product App CSA Declaration of Confo	oroval CCC ormity		ates	EAC	Ô	Conformity
Certificates/ approvals General Product App		Special Te	ates	EAC	Ô	Conformity
Certificates/ approvals General Product App CSA Declaration of Confo	oroval CCC ormity		ates	EAC	Ô	Conformity
Certificates/ approvals General Product App CSA Declaration of Confo	oroval CCC ormity	Special Te	ates	EAC	Ô	Conformity
Certificates/ approvals General Product App CSA Declaration of Confo	oroval CCC ormity	Special Te	ates	EAC Marine / Shipping	Ô	Conformity
Certificates/ approvals General Product App CSA Declaration of Confo	oroval CCC ormity	Special Te	ates	EAC Marine / Shipping	Ô	Conformity
Certificates/ approvals General Product App Contemporal Contemporal Contemporal Declaration of Confor <u>Miscellaneous</u>	oroval CCC ormity	<u>Special Te</u> Certificate	ates	EAC Marine / Shipping	RCM	Conformity
Certificates/ approvals General Product App CSA Declaration of Confo	oroval CCC ormity	Special Te	ates	EAC Marine / Shipping	Ô	Conformity
Certificates/ approvals General Product App Certificates/ approvals Declaration of Conformation Miscellaneous	oroval CCC ormity	<u>Special Te</u> Certificate	ates st	EAC Marine / Shipping	RCM	Conformity
Certificates/ approvals General Product App Certificates/ approvals Declaration of Conformation Miscellaneous	oroval CCC ormity <u>Miscellaneous</u>	Special Te Certificate other	ates st	ERE Marine / Shipping	RCM	Conformity
Certificates/ approvals General Product App Certificates/ approvals Declaration of Conformation Miscellaneous	oroval CCC ormity	Special Te Certificate other	ates st	ERE Marine / Shipping	RCM	Conformity

Further information Information- and Downloadcenter (Catalogs, Brochures,...) https://www.siemens.com/ic10 Industry Mall (Online ordering system) https://mall.industry.siemens.com/mall/en/en/Catalog/product?mlfb=3RT1926-2GC51 Cax online generator http://support.automation.siemens.com/WW/CAXorder/default.aspx?lang=en&mlfb=3RT1926-2GC51 Service&Support (Manuals, Certificates, Characteristics, FAQs,...) https://support.industry.siemens.com/cs/ww/en/ps/3RT1926-2GC51 Image database (product images, 2D dimension drawings, 3D models, device circuit diagrams, EPLAN macros, ...)







last modified:

12/19/2020 🖸