## **SIEMENS**

Data sheet 3RT1926-2GD51



Solid-state time-delayed auxiliary switch, can be snapped on at the front, time range 1.5...30s, 200 ... 240 V AC, 2 NO, star-delta (wye-delta) function, sizes S6...S12

product brand name	SIRIUS		
product designation	auxiliary switch		
design of the product	Star-delta (wye-delta) function		
product type designation	3RT19		
General technical data	General technical data		
size of contactor can be combined company-specific	S0 S12		
product component semi-conductor output	No		
product extension required remote control	No		
product extension optional remote control	No		
insulation voltage for overvoltage category III according to IEC 60664 with degree of pollution 3 rated value	300 V		
degree of pollution	3		
surge voltage resistance rated value	4 000 V		
shock resistance acc. to IEC 60068-2-27	11g / 15 ms		
vibration resistance acc. to IEC 60068-2-6	10 55 Hz: 0.35 mm		
mechanical service life (switching cycles) typical	10 000 000		
electrical endurance (switching cycles) at AC-15 at 230 V typical	100 000		
adjustable time	1.5 30 s		
relative setting accuracy relating to full-scale value	15 %		
recovery time	150 ms		
reference code acc. to IEC 81346-2	K		
relative repeat accuracy	1 %		
Product Function			
product function star-delta circuit	Yes		
Control circuit/ Control			
type of voltage of the control supply voltage	AC		
control supply voltage 1 at AC			
● at 50 Hz	200 240 V		
● at 60 Hz	200 240 V		
control supply voltage frequency 1	50 60 Hz		
operating range factor control supply voltage rated value at AC at 50 Hz			
• initial value	0.85		
full-scale value	1.1		
operating range factor control supply voltage rated value at AC at 60 Hz			
• initial value	0.85		

full-scale value	1.1
Switching Function	
switching function	
ON-delay	No
ON-delay/instantaneous contact	No
passing make contact	No
passing make contact/instantaneous contact	No
OFF delay	No
switching function	
Idashing symmetrically with interval	No
start/instantaneous	
flashing symmetrically with interval start	No
<ul> <li>flashing symmetrically with pulse start/instantaneous</li> </ul>	No
<ul> <li>flashing symmetrically with pulse start</li> </ul>	No
<ul> <li>flashing asymmetrically with interval start</li> </ul>	No
flashing asymmetrically with pulse start	No
switching function	
<ul> <li>constant clock cycle with pulse start</li> </ul>	No
constant clock cycle with interval start	No
switching function	
<ul> <li>variably clocked with pulse start</li> </ul>	No
variably clocked with interval start	No
switching function	
<ul> <li>star-delta circuit with delay time</li> </ul>	No
star-delta circuit	Yes
switching function with control signal	
<ul> <li>additive ON-delay</li> </ul>	No
<ul> <li>passing break contact</li> </ul>	No
<ul> <li>passing break contact/instantaneous</li> </ul>	No
OFF delay	No
<ul> <li>OFF delay/instantaneous</li> </ul>	No
<ul><li>pulse delayed</li></ul>	No
<ul> <li>pulse delayed/instantaneous</li> </ul>	No
<ul><li>pulse-shaping</li></ul>	No
<ul><li>pulse-shaping/instantaneous</li></ul>	No
<ul> <li>additive ON-delay/instantaneous</li> </ul>	No
ON-delay/OFF-delay	No
ON-delay/OFF-delay/instantaneous	No
passing make contact	No
passing make contact/instantaneous contact	No
switching function of interval relay with control signal	
<ul> <li>retrotriggerable with deactivated control signal/instantaneous contact</li> </ul>	No
retrotriggerable with switched-on control signal	No
retrotriggerable with switched-on control signal/instantaneous contact	No
retriggerable with deactivated control signal	No
design of the control terminal non-floating	No
Short-circuit protection	
design of the fuse link for short-circuit protection of the	fuse gL/gG: 4 A
auxiliary switch required	
Auxiliary circuit	
number of NC contacts	
<ul><li>delayed switching</li></ul>	0
instantaneous contact	0
number of NO contacts	
<ul><li>delayed switching</li></ul>	1
<ul> <li>instantaneous contact</li> </ul>	1

number of CO contacts	
<ul> <li>delayed switching</li> </ul>	0
instantaneous contact	0
operational current of auxiliary contacts at AC-15	
maximum	3 A
operational current of auxiliary contacts as NC contact at AC-15	
• at 24 V	3 A
• at 250 V	3 A
operational current of auxiliary contacts as NO contact at AC-15	
● at 24 V	3 A
• at 250 V	3 A
operational current of auxiliary contacts at DC-13	
• at 24 V	1 A
• at 125 V	0.2 A
• at 250 V	0.1 A
Inputs/ Outputs	
product function	
at the relay outputs switchover delayed/without delay	No
<ul><li>non-volatile</li></ul>	No
Electromagnetic compatibility	
EMC immunity acc. to IEC 61812-1	EN 61000-6-2
conducted interference	
• due to burst acc. to IEC 61000-4-4	2 kV network connection / 1 kV control connection
• due to conductor-earth surge acc. to IEC 61000-4-5	2 kV
due to conductor-conductor surge acc. to IEC	1 kV
61000-4-5	
field-based interference acc. to IEC 61000-4-3	10 V/m
electrostatic discharge acc. to IEC 61000-4-2	10 V/m 4 kV contact discharge / 8 kV air discharge
electrostatic discharge acc. to IEC 61000-4-2 Safety related data	4 kV contact discharge / 8 kV air discharge
electrostatic discharge acc. to IEC 61000-4-2 Safety related data touch protection against electrical shock	4 kV contact discharge / 8 kV air discharge finger-safe
electrostatic discharge acc. to IEC 61000-4-2 Safety related data touch protection against electrical shock protection class IP on the front acc. to IEC 60529	4 kV contact discharge / 8 kV air discharge  finger-safe IP20
electrostatic discharge acc. to IEC 61000-4-2 Safety related data touch protection against electrical shock protection class IP on the front acc. to IEC 60529 type of insulation	4 kV contact discharge / 8 kV air discharge  finger-safe IP20 Basic insulation
electrostatic discharge acc. to IEC 61000-4-2 Safety related data touch protection against electrical shock protection class IP on the front acc. to IEC 60529 type of insulation category acc. to EN 954-1	4 kV contact discharge / 8 kV air discharge  finger-safe IP20
electrostatic discharge acc. to IEC 61000-4-2 Safety related data touch protection against electrical shock protection class IP on the front acc. to IEC 60529 type of insulation category acc. to EN 954-1 Connections/ Terminals	4 kV contact discharge / 8 kV air discharge  finger-safe IP20 Basic insulation none
electrostatic discharge acc. to IEC 61000-4-2 Safety related data touch protection against electrical shock protection class IP on the front acc. to IEC 60529 type of insulation category acc. to EN 954-1 Connections/ Terminals product function removable terminal for auxiliary and control circuit	4 kV contact discharge / 8 kV air discharge  finger-safe IP20 Basic insulation none  No
electrostatic discharge acc. to IEC 61000-4-2 Safety related data touch protection against electrical shock protection class IP on the front acc. to IEC 60529 type of insulation category acc. to EN 954-1 Connections/ Terminals product function removable terminal for auxiliary and control circuit type of electrical connection for auxiliary and control circuit	4 kV contact discharge / 8 kV air discharge  finger-safe IP20 Basic insulation none
electrostatic discharge acc. to IEC 61000-4-2 Safety related data touch protection against electrical shock protection class IP on the front acc. to IEC 60529 type of insulation category acc. to EN 954-1 Connections/ Terminals product function removable terminal for auxiliary and control circuit type of electrical connection for auxiliary and control circuit type of connectable conductor cross-sections	4 kV contact discharge / 8 kV air discharge  finger-safe IP20 Basic insulation none  No screw-type terminals
electrostatic discharge acc. to IEC 61000-4-2  Safety related data  touch protection against electrical shock protection class IP on the front acc. to IEC 60529  type of insulation category acc. to EN 954-1  Connections/ Terminals product function removable terminal for auxiliary and control circuit type of electrical connection for auxiliary and control circuit type of connectable conductor cross-sections • solid	4 kV contact discharge / 8 kV air discharge  finger-safe IP20 Basic insulation none  No screw-type terminals  1x (0.5 4.0 mm²), 2x (0.5 2.5 mm²)
electrostatic discharge acc. to IEC 61000-4-2  Safety related data  touch protection against electrical shock protection class IP on the front acc. to IEC 60529 type of insulation category acc. to EN 954-1  Connections/ Terminals product function removable terminal for auxiliary and control circuit type of electrical connection for auxiliary and control circuit type of connectable conductor cross-sections • solid • finely stranded with core end processing	finger-safe IP20 Basic insulation none  No screw-type terminals  1x (0.5 4.0 mm²), 2x (0.5 2.5 mm²) 1x (0.5 2.5 mm²), 2x (0.5 1.5 mm²)
electrostatic discharge acc. to IEC 61000-4-2  Safety related data  touch protection against electrical shock protection class IP on the front acc. to IEC 60529 type of insulation category acc. to EN 954-1  Connections/ Terminals product function removable terminal for auxiliary and control circuit type of electrical connection for auxiliary and control circuit  type of connectable conductor cross-sections	finger-safe IP20 Basic insulation none  No screw-type terminals  1x (0.5 4.0 mm²), 2x (0.5 2.5 mm²) 1x (0.5 2.5 mm²), 2x (0.5 1.5 mm²) 2x (20 14)
electrostatic discharge acc. to IEC 61000-4-2  Safety related data  touch protection against electrical shock protection class IP on the front acc. to IEC 60529 type of insulation category acc. to EN 954-1  Connections/ Terminals product function removable terminal for auxiliary and control circuit type of electrical connection for auxiliary and control circuit type of connectable conductor cross-sections • solid • finely stranded with core end processing	finger-safe IP20 Basic insulation none  No screw-type terminals  1x (0.5 4.0 mm²), 2x (0.5 2.5 mm²) 1x (0.5 2.5 mm²), 2x (0.5 1.5 mm²)
electrostatic discharge acc. to IEC 61000-4-2  Safety related data  touch protection against electrical shock protection class IP on the front acc. to IEC 60529 type of insulation category acc. to EN 954-1  Connections/ Terminals product function removable terminal for auxiliary and control circuit type of electrical connection for auxiliary and control circuit  type of connectable conductor cross-sections	finger-safe IP20 Basic insulation none  No screw-type terminals  1x (0.5 4.0 mm²), 2x (0.5 2.5 mm²) 1x (0.5 2.5 mm²), 2x (0.5 1.5 mm²) 2x (20 14)
electrostatic discharge acc. to IEC 61000-4-2  Safety related data  touch protection against electrical shock protection class IP on the front acc. to IEC 60529  type of insulation category acc. to EN 954-1  Connections/ Terminals product function removable terminal for auxiliary and control circuit  type of electrical connection for auxiliary and control circuit  type of connectable conductor cross-sections	4 kV contact discharge / 8 kV air discharge  finger-safe IP20 Basic insulation none  No screw-type terminals  1x (0.5 4.0 mm²), 2x (0.5 2.5 mm²) 1x (0.5 2.5 mm²), 2x (0.5 1.5 mm²) 2x (20 14) 2x (20 14)
electrostatic discharge acc. to IEC 61000-4-2  Safety related data  touch protection against electrical shock protection class IP on the front acc. to IEC 60529  type of insulation category acc. to EN 954-1  Connections/ Terminals  product function removable terminal for auxiliary and control circuit  type of electrical connection for auxiliary and control circuit  type of connectable conductor cross-sections  • solid  • finely stranded with core end processing  • at AWG cables solid  • at AWG cables stranded  • connectable conductor cross-section solid  • connectable conductor cross-section finely stranded	finger-safe IP20 Basic insulation none  No screw-type terminals  1x (0.5 4.0 mm²), 2x (0.5 2.5 mm²) 1x (0.5 2.5 mm²), 2x (0.5 1.5 mm²) 2x (20 14) 2x (20 14) 0.5 4 m²
electrostatic discharge acc. to IEC 61000-4-2  Safety related data  touch protection against electrical shock protection class IP on the front acc. to IEC 60529 type of insulation category acc. to EN 954-1  Connections/ Terminals  product function removable terminal for auxiliary and control circuit type of electrical connection for auxiliary and control circuit type of connectable conductor cross-sections	finger-safe IP20 Basic insulation none  No screw-type terminals  1x (0.5 4.0 mm²), 2x (0.5 2.5 mm²) 1x (0.5 2.5 mm²), 2x (0.5 1.5 mm²) 2x (20 14) 2x (20 14) 0.5 4 m² 0.5 2.5 m²
electrostatic discharge acc. to IEC 61000-4-2  Safety related data  touch protection against electrical shock protection class IP on the front acc. to IEC 60529  type of insulation category acc. to EN 954-1  Connections/ Terminals  product function removable terminal for auxiliary and control circuit  type of electrical connection for auxiliary and control circuit  type of connectable conductor cross-sections  • solid • finely stranded with core end processing • at AWG cables solid • at AWG cables stranded  • connectable conductor cross-section solid • connectable conductor cross-section finely stranded with core end processing  • AWG number as coded connectable conductor cross section solid • AWG number as coded connectable conductor	finger-safe IP20 Basic insulation none  No screw-type terminals  1x (0.5 4.0 mm²), 2x (0.5 2.5 mm²) 1x (0.5 2.5 mm²), 2x (0.5 1.5 mm²) 2x (20 14) 2x (20 14) 0.5 4 m² 0.5 2.5 m² 18 14
electrostatic discharge acc. to IEC 61000-4-2  Safety related data  touch protection against electrical shock protection class IP on the front acc. to IEC 60529  type of insulation category acc. to EN 954-1  Connections/ Terminals  product function removable terminal for auxiliary and control circuit  type of electrical connection for auxiliary and control circuit  type of connectable conductor cross-sections  • solid  • finely stranded with core end processing • at AWG cables solid • at AWG cables stranded  • connectable conductor cross-section solid • connectable conductor cross-section finely stranded with core end processing  • AWG number as coded connectable conductor cross section solid • AWG number as coded connectable conductor cross section stranded	finger-safe IP20 Basic insulation none  No screw-type terminals  1x (0.5 4.0 mm²), 2x (0.5 2.5 mm²) 1x (0.5 2.5 mm²), 2x (0.5 1.5 mm²) 2x (20 14) 2x (20 14) 0.5 4 m² 0.5 2.5 m² 18 14
electrostatic discharge acc. to IEC 61000-4-2  Safety related data  touch protection against electrical shock protection class IP on the front acc. to IEC 60529  type of insulation category acc. to EN 954-1  Connections/ Terminals  product function removable terminal for auxiliary and control circuit  type of electrical connection for auxiliary and control circuit  type of connectable conductor cross-sections  • solid  • finely stranded with core end processing  • at AWG cables solid  • at AWG cables stranded  • connectable conductor cross-section solid  • connectable conductor cross-section finely stranded with core end processing  • AWG number as coded connectable conductor cross section solid  • AWG number as coded connectable conductor cross section stranded	finger-safe IP20 Basic insulation none  No screw-type terminals  1x (0.5 4.0 mm²), 2x (0.5 2.5 mm²) 1x (0.5 2.5 mm²), 2x (0.5 1.5 mm²) 2x (20 14) 2x (20 14) 0.5 4 m² 0.5 2.5 m²  18 14  18 14
electrostatic discharge acc. to IEC 61000-4-2  Safety related data  touch protection against electrical shock protection class IP on the front acc. to IEC 60529  type of insulation category acc. to EN 954-1  Connections/ Terminals  product function removable terminal for auxiliary and control circuit  type of electrical connection for auxiliary and control circuit  type of connectable conductor cross-sections  • solid • finely stranded with core end processing • at AWG cables solid • at AWG cables stranded  • connectable conductor cross-section solid • connectable conductor cross-section finely stranded with core end processing  • AWG number as coded connectable conductor cross section solid • AWG number as coded connectable conductor cross section solid • AWG number as coded connectable conductor cross section stranded  Installation/ mounting/ dimensions  mounting position	finger-safe IP20 Basic insulation none  No screw-type terminals  1x (0.5 4.0 mm²), 2x (0.5 2.5 mm²) 1x (0.5 2.5 mm²), 2x (0.5 1.5 mm²) 2x (20 14) 2x (20 14) 0.5 4 m² 0.5 2.5 m²  18 14  18 14
electrostatic discharge acc. to IEC 61000-4-2  Safety related data  touch protection against electrical shock protection class IP on the front acc. to IEC 60529 type of insulation category acc. to EN 954-1  Connections/ Terminals  product function removable terminal for auxiliary and control circuit type of electrical connection for auxiliary and control circuit type of connectable conductor cross-sections  • solid • finely stranded with core end processing • at AWG cables solid • at AWG cables stranded  • connectable conductor cross-section solid • connectable conductor cross-section finely stranded with core end processing  • AWG number as coded connectable conductor cross section solid • AWG number as coded connectable conductor cross section solid • AWG number as coded connectable conductor cross section stranded  Installation/ mounting/ dimensions  mounting position fastening method	finger-safe IP20 Basic insulation none  No screw-type terminals  1x (0.5 4.0 mm²), 2x (0.5 2.5 mm²) 1x (0.5 2.5 mm²), 2x (0.5 1.5 mm²) 2x (20 14) 2x (20 14) 0.5 4 m² 0.5 2.5 m²  18 14  18 14  any clip-on
electrostatic discharge acc. to IEC 61000-4-2  Safety related data  touch protection against electrical shock protection class IP on the front acc. to IEC 60529 type of insulation category acc. to EN 954-1  Connections/ Terminals  product function removable terminal for auxiliary and control circuit type of electrical connection for auxiliary and control circuit type of connectable conductor cross-sections  • solid • finely stranded with core end processing • at AWG cables solid • at AWG cables stranded  • connectable conductor cross-section solid • connectable conductor cross-section finely stranded with core end processing  • AWG number as coded connectable conductor cross section solid • AWG number as coded connectable conductor cross section stranded  Installation/ mounting/ dimensions  mounting position fastening method height	finger-safe IP20 Basic insulation none  No screw-type terminals  1x (0.5 4.0 mm²), 2x (0.5 2.5 mm²) 1x (0.5 2.5 mm²), 2x (0.5 1.5 mm²) 2x (20 14) 2x (20 14) 0.5 4 m² 0.5 2.5 m²  18 14  any clip-on 46 mm

<ul><li>with side-by-side mounting</li></ul>	
— forwards	0 m
— backwards	0 m
— upwards	0 m
— downwards	0 m
— at the side	0 m
<ul> <li>for grounded parts</li> </ul>	
— forwards	0 m
— backwards	0 m
— upwards	0 m
— at the side	0 m
— downwards	0 m
for live parts	
— forwards	0 m
— backwards	0 m
— upwards	0 m
— downwards	0 m
— at the side	0 m
Ambient conditions	
installation altitude at height above sea level maximum	2 000 m
<ul> <li>ambient temperature during operation</li> </ul>	-25 +60 °C
<ul> <li>ambient temperature during storage</li> </ul>	-40 +85 °C
<ul> <li>ambient temperature during transport</li> </ul>	-40 +85 °C
relative humidity during operation	15 95 %
Certificates/ approvals	











**EMC** 



**Declaration of** 

Conformity

**Declaration of Conformity** 

**General Product Approval** 

**Test Certificates** 

Marine / Shipping

**Miscellaneous** 

**Miscellaneous** 

Special Test Certificate







Marine / Shipping

other

Railway





Confirmation

**Miscellaneous** 

Special Test Certificate

## Further information

Information- and Downloadcenter (Catalogs, Brochures,...)

https://www.siemens.com/ic10

Industry Mall (Online ordering system)

https://mall.industry.siemens.com/mall/en/en/Catalog/product?mlfb=3RT1926-2GD51

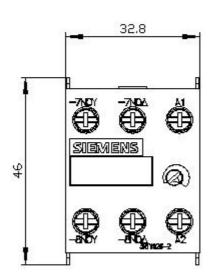
Cax online generator

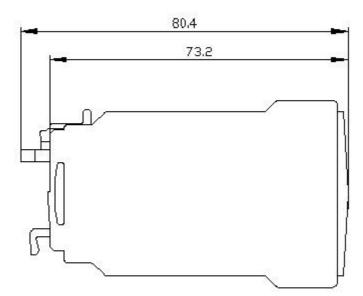
 $\underline{\text{http://support.automation.siemens.com/WW/CAXorder/default.aspx?lang=en\&mlfb=3RT1926-2GD51}$ 

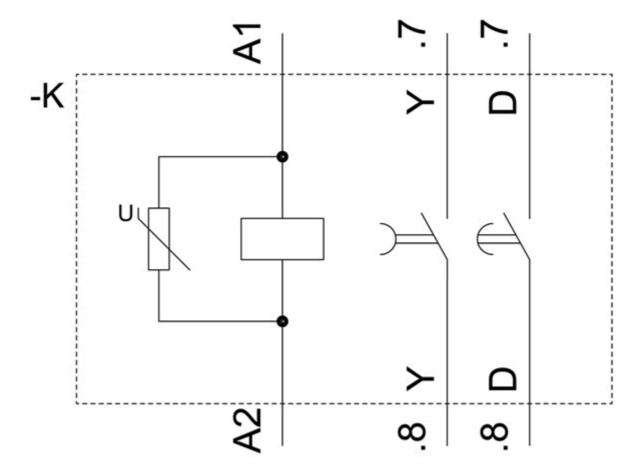
Service&Support (Manuals, Certificates, Characteristics, FAQs,...)

https://support.industry.siemens.com/cs/ww/en/ps/3RT1926-2GD51

Image database (product images, 2D dimension drawings, 3D models, device circuit diagrams, EPLAN macros, ...)







last modified: 11/23/2020 🖸